Received: June 7, 2017 Revised: June 22, 2017 Accepted: June 28, 2017

Length and Weight Relationship for Two Dominant Antarctic Notothenioid Fishes Caught in the Coastal Water off King Sejong Station, King George Island, Antarctica

By Hyun Park, Il-Chan Kim¹, Seunghyun Kang, Bo-Mi Kim, Dong-Won Han² and Jin-Hyoung Kim^{*}

Unit of Polar Genomics, Korea Polar Research Institute, Incheon 21990, Republic of Korea ¹Department of Life Sciences, Korea Polar Research Institute, Incheon 21990, Republic of Korea ²King Sejong Station, Korea Polar Research Institute, Incheon 21990, Republic of Korea

ABSTRACT Length and weight relationship (LWR) for dominant Antarctic fishes was determined in two species of the family Nototheniidae; black rockcod (*Notothenia coriiceps*) and marbled rockcod (*Notothenia rossii*). Samples were caught in the offshore sea around King Sejong station located on King George Island, Antarctica in January, 2017. A total of 30 *N. coriiceps* and 7 *N. rossii* were caught by fishing rod and hook. Average total length was 266.0 mm for *N. coriiceps* and 275.4 mm for *N. rossii*. Average total weight was 283.1 g for *N. coriiceps* and 290 g for *N. rossii*. In terms of LWR and b value, the results showed that both two species had positive allometries (b>3) in good health. This size information of two dominant Antarctic fishes would be useful for future physiological studies to understand of adaptation mechanism and biological pathway of Antarctic marine organisms.

Key words: Length and weight relationship, Antarctic notothenioid, condition factor

INTRODUCTION

Antarctic notothenioid is the most dominant ichthyo-fauna of the Southern Ocean. Their evolution for millions of years are remarkable examples of adaptation to extreme thermal environment (Clarke and Johnston, 1996; Eastman, 1993). Intensive studies over the last 50 years nototheniid fish from Antarctica have revealed Antarctic notothenioid as the most diverse notothenioid family. They possess distinct physiological and biochemical characteristics that have played an essential role in their adaptation to extreme conditions. Among them, acquisition of antifreeze glycoproteins has allowed to survive down to -1.9° C, the freezing point of seawater without intracellular ice formation (DeVries and Wohlschlag, 1969; DeVries and Cheng, 2005).

The two important populations, around the South

Oceans, black rockcod (*Notothenia coriiceps*) and marbled rockcod (*Notothenia rossii*) are regularly exploited by commercial fishing industry (Duhamel, 1982). *N. coriiceps* showed a circumpolar population distribution (DeWitt *et al.*, 1990) and is one of the dominant fish species around the South Shetland Islands (Casaux *et al.*, 1990). *N. coriiceps* is known as primarily a benthic predator for its feeding on polychaetes, thaliaceans, gammarid amphipods, molluscs (Blankley, 1982). *N. rossii* has been the object of several studies concerning the biology and the general aspects of populations (Shust and Pinskaya, 1978; Freytag, 1980)

The first Antarctic station of Korea - Korea Polar Research Institute (KOPRI), based on King Sejong station, has achieved many remarkable results in the area of polar genomics since 1988 (Shin *et al.*, 2012; Shin *et al.*, 2014; Ahn *et al.*, 2016). However, physiological studies of fish have been limited by the shortage of facilities including aquarium to maintain live fishes. In order to overcome the problem, an aquarium having six tanks which has a

^{*}Corresponding author: Jin-Hyoung Kim Tel: 82-32-760-5583,

Fax: 82-32-760-5509, E-mail: kimjh@kopri.re.kr

capacity of 300 L and cooling system has been equipped successfully in the King Sejong station in January 2017. Using the facility, we could collect Antarctic fish species and maintain them steadily to perform a variety of experiment.

Length-weight relationship (LWR) is very important factor in fishery assessments (Garcia *et al.*, 1998; Haimovici and Canziani, 2000). The LWR with age data is useful for the stock composition, age at maturity, life span, mortality, growth and production (Beyer, 1987; Bolger and Connolly, 1989; King, 1996; Diaz *et al.*, 2000). This short paper aims to determine length-weight relationship of two dominant Antarctic fishes, which would be a good start for those studies in order to improve understanding of adaptation mechanism and biological pathway of Antarctic organisms.

MATERIALS AND METHODS

Fish samples were collected between January 15th and 20th, 2017 around King Sejong station, King George Island, Antarctica (Fig. 1). The coordination of two main points was 62°13′20.18″S 58°47′13.90″W and 62°14′24.60″S 58°45′43.01″W. Fishes were collected by rod and hook with sliced beef and shrimp as bait on the rigid-hulled inflatable boat. The net fish trap was not appropriate for numerous floating ice. Sampled fishes were

moved into the aquariums of the Sejong Aquazone and maintained in the seawater (temperature: 2°C, salinity: 35 psu).

For species identification, morphological characteristics of two fishes were used classification system described in (Balushkin, 1989).

Length-weight relationship (LWR) was estimated by using the equation $W = aL^b$ (Ricker, 1973). The relationship was estimated via least square linear regression from the log transformed values of length and weight [log $W = \log a + b \log L (Zar, 1984)$]. The condition factor (K) was calculated by usual formula $K = 100 W/L^3$ (Pauly, 1983); where W = weight in grams; L = total length (cm). All data on LWR of the two fish species were subjected to t-test analysis at P < 0.05.

RESULTS AND DISCUSSION

A photograph of two fishes was shown in Fig. 2. Fig. 3 shows the length-frequency distribution of the two fishes. The size range was similarly to the previous study (Calì *et al.*, 2017). The characteristics of total length and total weight of two fishes were shown in Table 1. Average total length of *N. coriiceps* and *N. rossii* was 266.0 mm and 275.4 mm, respectively. For total weight, *N. coriiceps* was 283.1 g and *N. rossii* was 290 g. There was no significant size difference between two species while average

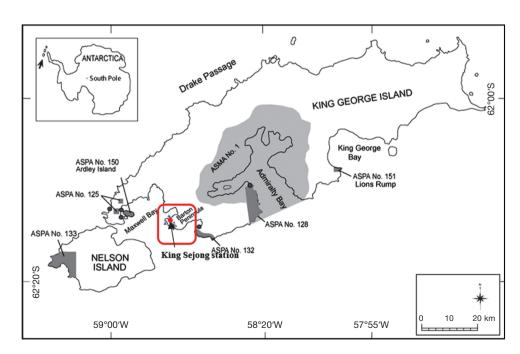


Fig. 1. Map of study site.



Fig. 2. Photograph of A. Notothenia coriiceps and B. Notothenia rossii collected in the coastal water off King Sejong station in January 2017.

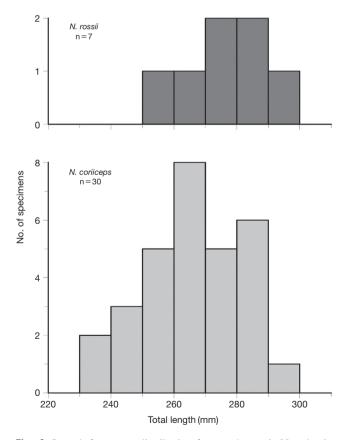


Fig. 3. Length-frequency distribution for two Antarctic Notothenia fishes collected in the coastal water off King Sejong station in January 2017.

 Table 1. Total length and weight characteristics for two dominant

 Antarctic notothenioid species caught in the coastal water off King

 Sejong station in January 2017

<u> </u>	n	Total length (mm)			Total weight (g)		
Species		Mean	Min	Max	Mean	Min	Max
Notothenia coriiceps	30	266.0	230	296	283.1	180	420
Notothenia rossii	7	275.4	255	291	290.0	235	380

n: sample size; Min: minimum; Max: maximum

total length and total weight of *N. coriiceps* was higher than those of *N. rossii* (P < 0.05).

According to the previous study about age estimation for the species (Barrera-Oro and Casaux, 1992; Eastman, 2011; Calì *et al.*, 2017), *N. coriiceps* and *N. rossii* in this study could be estimated to be about $5 \sim 8$ years old and $3 \sim 4$ years old, respectively. Different growth rate and maximum age of the population of *N. coriiceps* and *N. rossii* and were reported with the result that *N. rossii* grew larger size at a lower maximum age than *N. coriiceps*, showing a higher growth rate and shorter age range (Linkowski, 1980; Calì *et al.*, 2017).

The relationship parameters of total length and total weight were shown in Fig. 4 and Table 2. LWR were highly significant (P < 0.05) for two species. The determination coefficients (R^2) were >0.90 for *N. coriiceps*, >0.80 for *N. rossii*. In terms of b value, *N. coriiceps* was

Table 2. Parameters of length and weight relationship (LWR) for two dominant Antarctic notothenioid species caught in the coastal water off King Sejong station in January 2017

Species	n	Length-v	weight relationship	Condition factor (K)		
		a	b	\mathbb{R}^2	Range	Mean
Notothenia coriiceps	30	2×10^{-5}	3.404	0.922	1.299~1.674	1.482
Notothenia rossii	7	6×10^{-6}	3.546	0.891	1.300~1.542	1.376

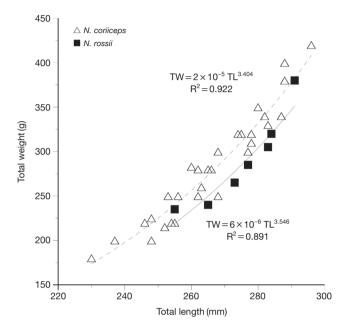


Fig. 4. Scattered diagram of length-weight, and their relationships for two dominant Antarctic Notothenia species collected in the coastal water off King Sejong station in January 2017.

3.404 and for *N. rossii* was 3.546, and the results showed that both two species had positive allometries (b > 3). These values are similar with the result from other previous studies regarding LWR of the two fish species (Eastman and Sidell, 2002; Eastman, 2011). Average condition factor (K) of *N. coriiceps* (1.482) was slightly higher than that of *N. rossii* (1.376) (P < 0.05), suggesting that *N. coriiceps* than that of *N. rossii*. Higher K value of *N. coriiceps* than that of *N. rossii* was also reported in the previous study (Eastman *et al.*, 2011). However, the difference in condition factor and LWR can be caused by the small sample size of *N. rossii*, thus further investigation would be needed to improve the understanding of fish growth in extreme thermal environment.

ACKNOWLEDGEMENT

This study was supported by Korea Polar Research Institute (PE17080).

REFERENCES

- Ahn, D.-H., S.H. Kang and H. Park. 2016. Transcriptome analysis of immune response genes induced by pathogen agonists in the Antarctic bullhead notothen *Notothenia coriiceps*. Fish Shellfish Immunol., 55: 315-322.
- Balushkin, A.V. 1989. Morphological bases of the systematics and phylogeny of the nototheniid fishes. Oxonian Press Pvt, New Delhi-Calcutta.
- Barrera-Oro, E. and R. Casaux. 1992. Age estimation for juvenile Notothenia rossii from Potter Cove, South Shetland Islands. Antarct. Sci., 4: 131-136.
- Beyer, J. 1987. On length-weight relationship. Part 1. Corresponding the mean weight of a given length class. Fishbytes, 5: 11-13.
- Blankley, W.O. 1982. Feeding ecology of three inshore fish species at Marion Island (Southern Ocean). S. Afr. J. Zool., 17: 164-170.
- Bolger, T. and P.L. Connolly. 1989. The selection of suitable indices for the measurement and analysis of fish condition. J. Fish Biol., 34: 171-182.
- Calì, F., E. Riginella, M. La Mesa and C. Mazzoldi. 2017. Life history traits of *Notothenia rossii* and *N. coriiceps* along the southern Scotia Arc. Polar Biol., doi: 10.1007/s00300-016-2066-z
- Casaux, R.J., A.S. Mazzotta and E.R. Barrera-Oro. 1990. Seasonal aspects of the biology and diet of nearshore nototheniid fish at Potter Cove, South Shetland Islands, Antarctica. Polar Biol., 11: 63-72.
- Clarke, A. and I.A. Johnston. 1996. Evolution and adaptive radiation of antarctic fishes. Trends Ecol. Evol., 11: 212-218.
- DeVries, A.L. and C.H.C. Cheng. 2005. Antifreeze proteins and organismal freezing avoidance in polar fishes. Fish Physiol., 22: 155-201.
- DeVries, A.L. and D.E. Wohlschlag. 1969. Freezing resistance in some Antarctic fishes. Science, 163: 1073-1075.
- DeWitt, H., P. Heemstra and O. Gon. 1990. Nototheniidae. In: Gon, O. and Heemstra P.C. (eds), Fishes of the Southern Ocean. JLB Smith Institute of Ichthyology, Grahamstown, pp. 279-331.
- Diaz, L.S., A. Roa, C.B. Garcia, A. Acero and G. Navas. 2000. Length-weight relationships of demersal fishes from the upper continental slope off Colombia. Naga, The ICLARM Quarterly, 23: 23-25.

- Duhamel, G. 1982. Biology and population dynamics of *Notothenia* rossii rossii from the Kerguelen Islands (Indian sector of Southern Ocean). Polar Biol., 1: 141-151.
- Eastman, J.T. 1993. Antarctic fish biology: evolution in a unique environment. Academic Press, New York, 322pp.
- Eastman, J.T., E. Barrera-Oro and E. Moreira. 2011. Adaptive radiation at a low taxonomic level: divergence in buoyancy of the ecologically similar Antarctic fish *Notothenia coriiceps* and *N. rossii*. Mar. Ecol. Progr. Ser., 438: 195-206.
- Eastman, J.T. and B.D. Sidell. 2002. Measurements of buoyancy for some Antarctic notothenioid fishes from the South Shetland Islands. Polar Biol., 25: 753-760.
- Freytag, G. 1980. Length, age and growth of Notothenia rossii marmorata, Fischer 1885 in the West Antarctic waters. Arch. FischWiss, 30: 39-68.
- Garcia, C.B., J.O. Duarte, N. Sandoval, D. Schiller, G. Melo and P. Navajas. 1998. Length-weight relationships of demersal fishes from the Gulf of Salamanca, Colombia. NAGA, 21: 30-32.
- Haimovici, M. and G.V. Canziani. 2000. Length-weight relationship of marine fishes from Southern Brazil. Naga, The ICLARM Quarterly, 23: 14-16.

- King, R.P. 1996. Length-weight relationships of Nigerian coastal water fishes. Naga, The ICLARM Quarterly, 19: 53-58.
- Pauly, D. 1983. Some simple methods for the assessment of tropical fish stocks. FAO Fish. Tech. Pap., 234: 52.
- Ricker, W.E. 1973. Linear regressions in fishery research. J. Fish. Bd Can., 30: 409-434.
- Shin, S.C., D.-H. Ahn, S.J. Kim, C.W. Pyo, H.S. Lee, M.-K. Kim, J.E. Lee, J.-E. Lee, H.W. Detrich, J.H. Postlethwait, D. Edwards, S.G. Lee, J.H. Lee and H. Park. 2014. The genome sequence of the Antarctic bullhead notothen reveals evolutionary adaptations to a cold environment. Genome Biol., 15: 468.
- Shin, S.C., S.J. Kim, J.K. Lee, D.-H. Ahn, M.G. Kim, H.S. Lee, J.E. Lee, B.-K. Kim and H. Park. 2012. Transcriptomics and comparative analysis of three Antarctic notothenioid fishes. PLOS One, 7: e43762.
- Shust, K.V. and I.A. Pinskaya. 1978. Age and rate of growth of six species of Notothenid fish (family Nototheniidae). J. Ichthyol., 18:743-749.
- Zar, J. 1984. Comparing simple linear regression equations. Biostatist. Anal., 2: 292-305.

남극,킹조지섬,세종과학기지 연안에 우점하는 남극암치아속 어류 두 종의 길이와 무게의 관계

박 현·김일찬¹·강승현·김보미·한동원²·김진형*

극지유전체사업단 극지연구소, ¹극지생명과학부 극지연구소, ²세종과학기지 극지연구소

요 약: 남극 연안에 우점하는 남극암치아목과, 암치아목속 어류 두 종 (Notothenia coriiceps와 Notothenia rossii)의 전장과 무게의 관계를 조사하였다. 어류는 2017년 1월에 남극 킹조지섬에 위치한 세종과학기지 연안에서 낚시로 채집되었다. 총 30마리가 채집된 *N. coriiceps*의 평균 전장은 266.0 mm였고, 7마리가 채집된 *N. rossii*의 평 균전장은 275.4 mm이었다. 평균 무게의 경우 *N. coriiceps*는 283.1 g이었고, *N. rossii*는 290 g이었다. 전장과 무게의 관계를 조사한 결과, 두 종 모두 양의 상대성장 값(b>3)을 보였다. 본 조사에서 얻은 남극 연안에 우점하는 두 종 의 크기 자료는 남극 해양생물의 환경적응 기작과 생물학적 대사과정을 이해하기 위한 관련 생리 연구를 수행하는 데 있어서, 좋은 기초자료로 활용될 수 있을 것으로 기대된다.

찾아보기 낱말 : 길이와 무게 관계, 남극 Nototenoid